UNIT	CLOSED CIRCUIT COOLER	
MODEL #	MTW 10-3G10-Z	SCALE NTS



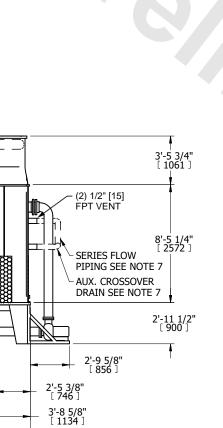
DWG. # MW101006-DRB-SF REV. 
SERIAL # DATE 5/18/2024

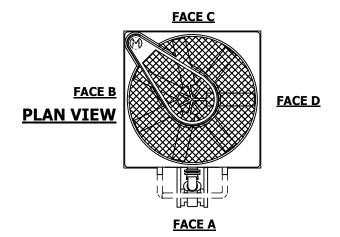
## NOTES:

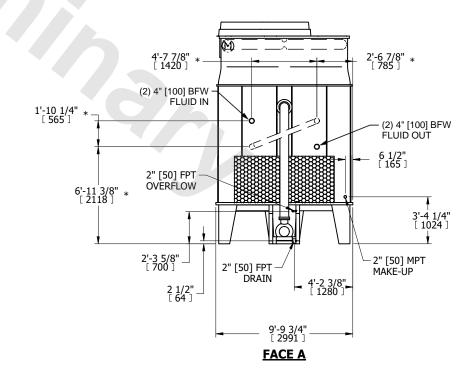
- 1. (M)- FAN MOTOR LOCATION
- 2. MPT DENOTES MALE PIPE THREAD
  FPT DENOTES FEMALE PIPE THREAD
  BFW DENOTES BEVELED FOR WELDING
  GVD DENOTES GROOVED
  FLG DENOTES FLANGE
  PE DENOTES PLAIN END
- 3. +UNIT WEIGHT DOES NOT INCLUDE ACCESSORIES (SEE ACCESSORY DRAWINGS)
- 4. MAKE-UP WATER PRESSURE 20 psi [137 kPa] MIN, 50 psi [344 kPa] MAX
- 5. PIPEWORK MUST NOT BE SUPPORTED OFF UNIT
- 6. \*-APPROXIMATE DIMENSIONS DO NOT USE FOR PRE-FABRICATION OF CONNECTING PIPING
- SERIES FLOW PIPING AND AUX. CROSSOVER DRAIN BY OTHERS.
- 8. DIMENSIONS LISTED AS FOLLOWS: ENGLISH FT-IN [METRIC] MM

14'-10 1/2" [ 4534 ]

1'-0" [ 304 ]







9'-9 3/4' [ 2991 ]

**FACE B**